

ANALYST BRIEFING

2nd Quarter 2013 Financial Results & Updates 14th August 2013



"Transformation for Success"

Disclaimer

This Presentation is not intended to form the basis of any investment decision with respect to Malaysia Marine and Heavy Engineering Holdings Berhad (MHB). Neither this presentation nor anything contained herein shall form the basis of, or be relied upon in connection with, any contract or commitment whatsoever. No representation or warranty, express or implied, is or will be made by MHB in relation to, and no responsibility or liability is or will be accepted by MHB as to the accuracy and completeness of, the Information made available, and any liability therefore is expressly disclaimed.

This Presentation may contain "forward-looking statements". Forward-looking statements by their nature involve known and unknown risks, uncertainties and other factors that are in many cases beyond MHB's control. Although MHB believes that the expectations of its management as reflected by such forward-looking statements are reasonable based on information currently available to it, no assurances can be given that such expectations will prove to have been correct. Accordingly, you are cautioned not to place undue reliance on such forward-looking statements. In any event, these statements speak only as of their dates, and MHB undertakes no obligation to update or revise any of them, whether as a result of new information, future events or otherwise.

This Presentation and its contents are strictly confidential and must not be copied, reproduced, distributed, summarized, disclosed referred or passed on to others at any time without the prior written consent of MHB. Except for the yard facilities in the photographs, none of the vessels/structures belong to MHB.



Highlights

Operational

 Vendors Dialogue with 219 suppliers and sub-contractors

> Financials

- Revenue -15% QoQ to RM787m
- Profit before taxation -7% QoQ to RM53m

> Projects

- Successful float-off / sailaway
 - Gumusut-Kakap FPS
 - Telok-B topside
- 1st steel cut in Cutting and Assembly Workshop
 - TLP Malikai Deepwater Project
- Secured 2 projects for refurbishment and conversion of MODU to MOPU



Gumusut-Kakap FPS Sailed Away On Blue Marlin



Topic

1

Operational Review

2

2Q2013 Financial Updates

3

New Projects By MBU

4

Transformation Of MHB

5

Q&A





FPSO Cendor



Tapis Enhanced Oil Recovery (EOR) Project




Telok Gas Development (TeA & TeB Topsides)



Kebabangan Northern Hub Development



F14/F29 Topsides, Substructure & Process Module



Damar Platform Project



Topic

1

Operational Review

2

2Q2013 Financial Updates

3

New Projects By MBU

4

Transformation Of MHB

5

Q&A





Income Statement, QoQ

> Revenue -15%

- OBU, lower contribution by Gumusut Kakap FPS and Telok Gas Development projects
- MBU, more LNG vessel repair and secured 2 MOPU projects

> Operating profit -5%

- OBU, Malikai project still in preliminary stage
- MBU, contribution from more LNG vessel repair projects

> Pretax profit -7%

> Net profit -6%

 Lower than statutory tax rate due to ITA arising from Yard Optimisation programme

Income Statement RM m	2Q 2013	1Q 2013
Revenue	786.7	921.8
Offshore	715.1	866.6
Marine	71.6	55.3
Operating Profit	53.0	55.7
Offshore	35.8	36.8
Marine	15.6	12.7
Share Of (Loss)/Profit Of JCE	-0.4	1.1
Profit Before Taxation	52.7	56.8
Taxation	-4.8	-6.1
MI	0.3	0.0
Net Profit	47.6	50.6
EPS Per Share	3.0 sen	3.2 sen



Income Statement, YoY

> Revenue +5%

- OBU, contribution from newer projects, i.e. F14/F29, Damar and TLP Malikai
- MBU, lower revenue with completion of FSU Lekas in 2012

Operating profit -21%

- OBU, Malikai project still in preliminary stage and higher cost at Tapis EOR project
- MBU, higher contribution from vessel repair projects

> Pretax profit -26%

> Net profit -27%

 Lower than statutory tax rate due to ITA arising from Yard Optimisation programme

Income Statement RM m	1H 2013	1H 2012
Revenue	1,708.5	1,631.0
Offshore	1,581.6	1,457.7
Marine	126.9	173.2
Operating Profit	108.7	137.8
Offshore	72.6	112.1
Marine	28.3	27.1
Share Of Profit Of JCE	0.7	9.5
Profit Before Taxation	109.4	147.3
Taxation	-10.9	-13.6
MI	0.4	0.0
Net Profit	98.1	133.6
EPS Per Share	6.1 sen	8.3 sen



Balance Sheet

> Total assets of RM5.1bn

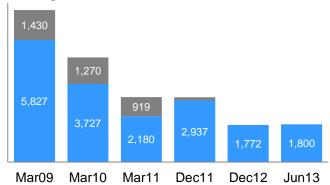
- Progress billings from ongoing projects contributed to receivables especially at OBU
- Lower cash balances
 - At OBU for more recently secured projects, due to timing differences between cost incurred by MHB against progress billing to clients
 - More working capital required
- Utilised revolving credit facility
- > NTA per share of RM1.59

Balance Sheet RM m	Jun 2013	Dec 2012
Fixed Assets Inventories	1,839.6 11.8	1,800.9 11.6
Receivables Cash	2,458.3 802.9	2,114.4 890.3
Others	0.0	0.1
Total Assets	5,112.6	4,817.3
Shareholders' Funds	2,604.3	2,506.1
Payables Others	2,281.9 226.4	2,281.7 29.5
Total	5,112.6	4,817.3
NTA Dar Chara	DM1 50	DM4 52
NTA Per Share	RM1.59	RM1.53



Order Intake & Backlog

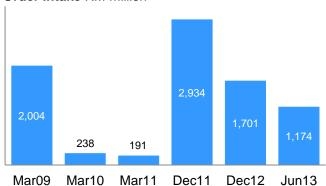
Backlog RM million

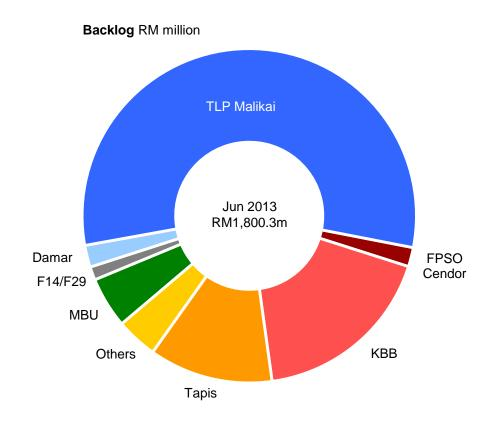


Turkmenistan Block 1 Phase 1

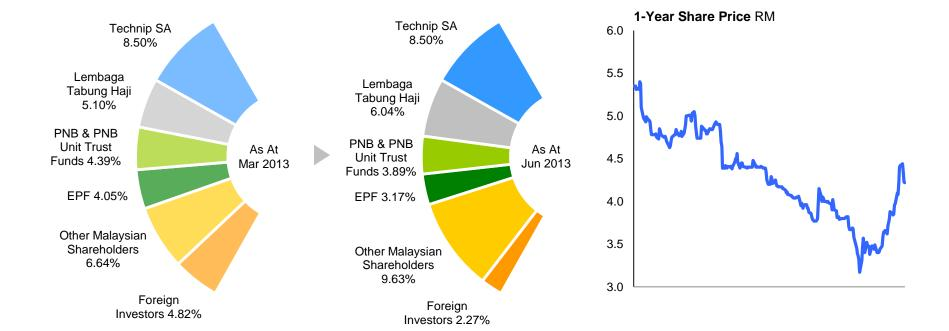
Backlog (Above) / Order Intake (Below)

Order Intake RM million





Shareholding Information





Topic

1 Operational Review

2Q2013 Financial Updates

New Projects By MBU

Transformation Of MHB

Q&A





3

Energy Producer 6

Key Areas	Information
Client	MOPU Holdings (Singapore) Pte Ltd
Contract Type	Lump-sum and cost-plus
Work Scope	Refurbishment and conversion of MODU to a MOPU • Steelwork • Helideck • Main engine • Living quarters • Deck cranes • Mud pumps removal and reinstallation • Installation of process equipment • Leg column repair
Project Duration	4 to 5 months
Manhours	178,000 manhours with no LTI
Project Progress	More than 56% completed



Refurbishment And Conversion To Energy Producer 6



MOPU KBM 1

Key Areas	Information
Client	MOPU Holdings (Singapore) Pte Ltd
Contract Type	Lump-sum and cost-plus
Work Scope	Refurbishment and conversion of MODU (Hercules 259) to MOPU (KBM 1) • Steelwork • Helideck • Main engine • Hydro jetting • Testing and commissioning • Mud pumps removal • Installation of process equipment • Leg column repair
Project Duration	Approximately 4 months
Manhours	146,000 manhours with no LTI
Project Progress	More than 67% completed



Refurbishment And Conversion To MOPU KBM 1



Topic

1 Operational Review

2Q2013 Financial Updates

New Projects By MBU

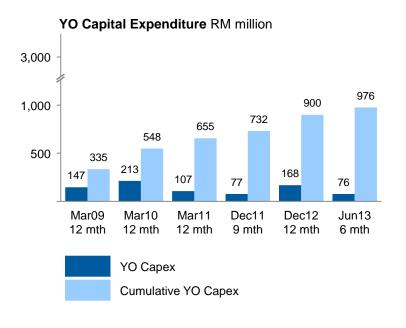
Transformation Of MHB

Q&A





Yard Optimisation Programme

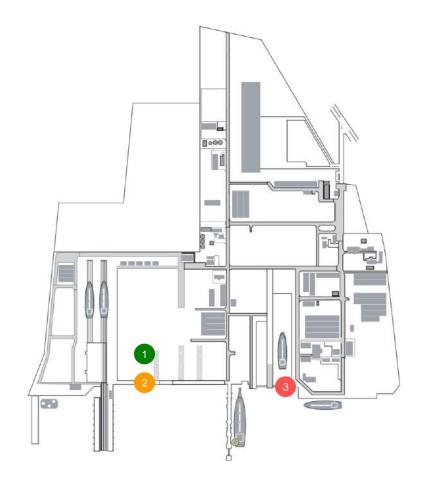


> MMHE West Yard

- Concrete skid beam
- 2 55,000MT bulkhead and quaywall
- Fabrication of dock gate No.1

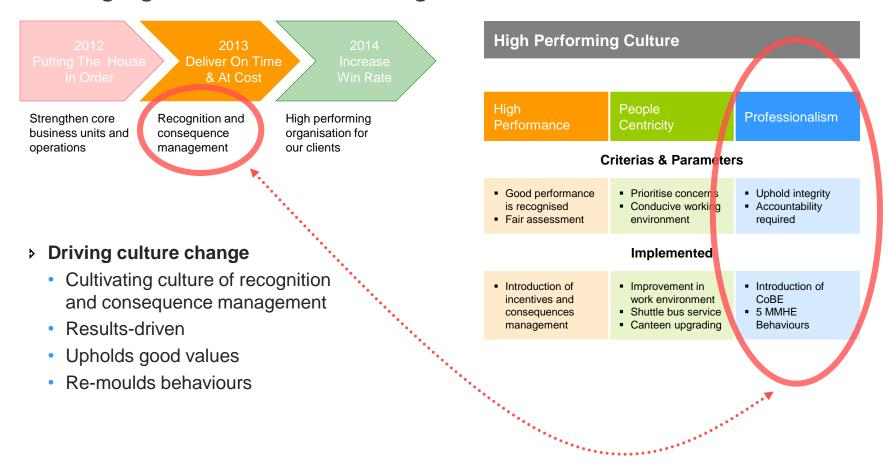
> MMHE East Yard

25,000MT bulkhead & east wharf extension





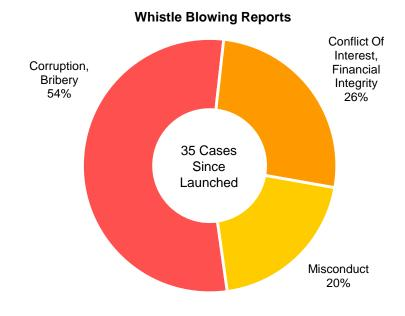
Changing Culture & Launching Initiatives

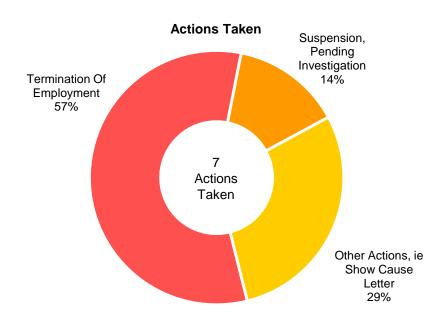




Integrity Management









Thank You Terima Kasih



"Transformation for Success"

MALAYSIA MARINE AND HEAVY ENGINEERING HOLDINGS BERHAD Level 31, Menara Dayabumi, Jalan Sultan Hishamuddin 50050, Kuala Lumpur, Malaysia

Investor Relations Contacts Telephone: +60 (3) 2275 3876

Wan Mashitah Bte Wan Abdullah Sani Chief Financial Officer mashitah@mmhe.com.my

Chang Kong Meng chang.km@mmhe.com.my

Website: http://www.mhb.com.my/

http://www.mmhe.com.my/

